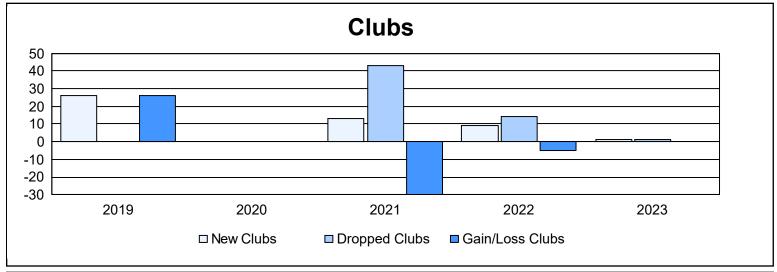
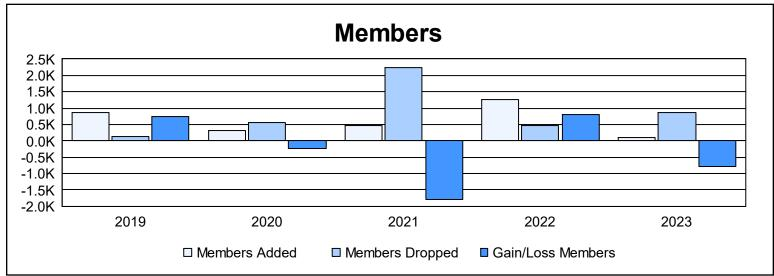
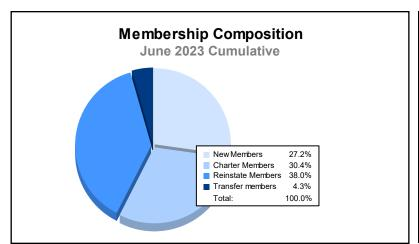
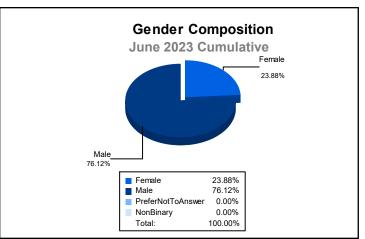
District 315A3 As of June 2023 Cumulative

Year	New Clubs	Dropped Clubs	Gain/ Loss Clubs	New Members	Charter Members	Reinstate Members	Transfer Members	Total Member Added	Total Members Dropped	Gain/ Loss Members
2018-2019	26	0	26	208	557	63	37	865	128	737
2019-2020	0	0	0	187	44	7	85	323	561	-238
2020-2021	13	43	-30	95	333	1	26	455	2,250	-1,795
2021-2022	9	14	-5	556	530	32	155	1,273	455	818
2022-2023	1	1	0	25	28	35	4	92	869	-777
Average	10	12	-2	214	298	28	61	602	853	-251









MBR0065 Page 2 of 2 5/10/2024 0:29:09PM